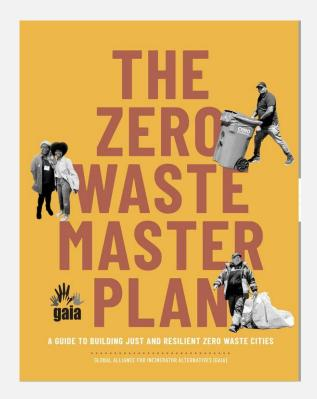
# DELCO ZERO WASTE INFO SESSION

JUNE 29<sup>TH</sup>, 2021

Alex Danovitch
Nothing Left to Waste
alexd@nl2w.com
www.nl2w.com

GAIA's Zero Waste Master Plan: Step by step guide for planning and implantation of zero waste strategies.

https://zerowasteworld.org/zwmp/

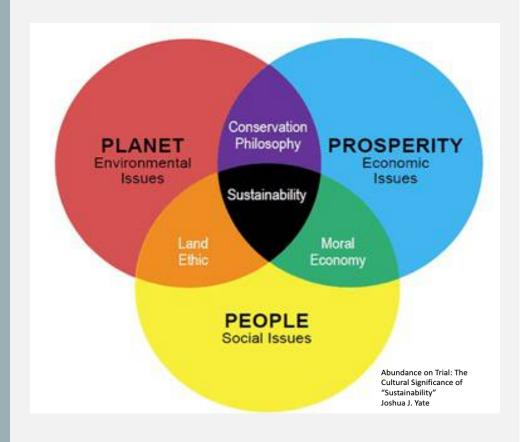


### WHY ZERO WASTE?

Mitigate impacts of climate change.

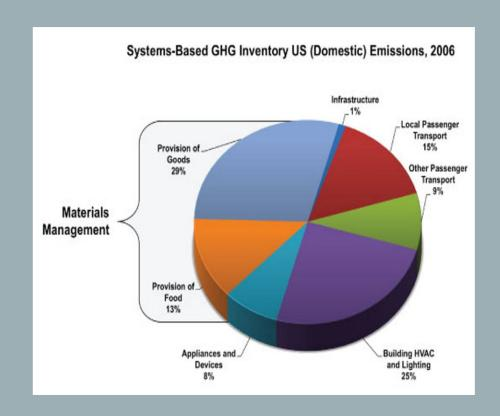
Create healthy, just and equitable communities.

Build local, resilient economies.



# Life-Cycle Approach





The Provision of Goods and Food Accounts for 42% of GHG Emissions

# Healthy Communities

Pollutant (in pounds except CO2e)	Emissions (2016-19 avg pounds/year)	Rank in DelCo*	Health Effects
Global Warming Pollution		N N	
(in tons of CO₂ equivalents)	1,020,104	4	Extreme weather, disease, crop damage, species extinction
Nitrogen Oxides	2,337,532	1	triggers asthma attacks, chronic respiratory disease and stroke
Carbon Monoxide	778,951	1	headaches and dizziness; increases lifetime risk of heart disease
Sulfur Dioxide	295,382	2 (now #1)	triggers asthma attacks; chronic respiratory and heart diseases; stroke
			heart attacks, stroke, irregular heartbeat, aggravated asthma,
Particulate Matter	112,608	3	decreased lung function, difficulty breathing
Fine Particulate Matter	78,854	2	same as above, but worse, gets deep into lungs and into blood stream
Volatile Organic			eye, nose and throat irritation, headaches, loss of coordination and
Compounds	22,878	12	nausea, liver, kidney and central nervous system damage, cancer
Hydrochloric Acid	18,377	3 (now #2)	irritates eyes, skin, and nose, damages lungs
Lead	46	2	damages nervous system and kidneys, lowers IQ, increases likelihood of antisocial behavior
Mercury	42	1	damage to nervous, digestive, and immune systems, lowers IQ
Wiercury	72	1	allergy, cardiovascular and kidney diseases, lung fibrosis, lung and
Nickel	41	2	nasal cancer
Cadmium	5	2	kidney disease; lung cancer
105 50	140		lung, skin, bladder, and liver cancers; irritation of the skin and mucous
Arsenic	4	2	membranes and effects in the brain and nervous system
Chromium (VI)	4	2	lung cancer, shortness of breath, coughing, and wheezing

http://www.chesterresidents.org/pdf/CovantaAirPollution.pdf

# REDESIGN, REDUCE, REUSE\* tier of the hierarchy suggest that the magnitude of job growth potential 404 jobs RECYCLE REMANUFACTURE 115 jobs 55 jobs COMPOST LANDFILL OR INCINERATE https://zerowasteworld.org/wp-content/uploads/jobs-Report-ENGLISH-2.pdf

# Jobs and Economic Development

- Opportunity for a just transition
- Recycling alone is a significant contributor to the economy:
  - The U.S. domestic recycling industry accounts for 757,000 stable jobs and \$36.6 billion in wages. \$117 billion annual economic benefit. Provides \$6.7 billion in state, local and federal taxes.
  - In PA: \$4,223,681,600 industry creating 20,199 jobs and \$475 million in taxes

# Key Take-Aways For Today

- Establish clear goals way beyond diversion
- Understand that waste is not inevitable
- Fix recycling as a critical bridge strategy
  - o (Even though recycling alone won't get us to zero waste)
- Build in accountability
  - Hold producers accountable for our waste before it hits our homes
  - Hold the community accountable for what happens to our waste after it leaves the curb
- We need to address the current miss-allocation of resource and invest in the top
  of the hierarchy as we work towards system change

# ESTABLISH CLEAR GOALS BEYOND DIVERSION

# Setting Goals








































#### Peer Reviewed, International Definition of Zero Waste:

The conservation of all resources by means of responsible production, consumption, reuse, and recovery of products, packaging, and materials without burning, and with no discharges to land, water, or air that threaten the environment or human health.

https://zwia.org/zero-waste-definition/

# City of Boston Guiding Principals for Zero Waste:

- Make zero waste a key priority: define the goal, develop a strategy, expand resources, work collaboratively
- Focus first on using less and diverting more: lead by example, facilitate residential waste reduction, engage large generators of waste
- Support this work through local business development: work on job training; draw on leadership in innovation and research; encourage measures to improve the safety, health, and jobs of workers; put materials to highest and best use
- Sustain this work through culture change: build a culture of zero waste citywide, engage meaningfully with all stakeholders, embrace all communities, conduct linguistically and culturally appropriate public education, grow the next generation of zero waste leaders

https://www.boston.gov/sites/default/files/imce-uploads/2019-06/zero\_waste\_bos\_recs\_final.pdf

# Moving Beyond Diversion

Diversion	Zero Waste			
Diversion Goal	Zero Waste Goal			
"90% Diversion"	Climate Change Environmental Justice Human and Ecosystem Health Cost Savings			
Diversion Questions	Zero Waste Questions			
Can we recycle it? Can we compost it?	Do we need it? What are the alternatives? Can we redesign it?			
Diversion Measurement	Zero Waste Measurement			
Tons	Carbon Reductions Economic Cost Human Health/Toxicity (Emissions)			



# WASTE IS NOT INEVITABLE

## **Question**:

How many recycled plastic park benches and "upcycled" Capris Sun tote bags does it take to get to a zero waste world?







# The Linear Economy

(A Proven Broken Model)

Extraction

**Production** 

Distribution

Consumption

Waste





# The Linear Economy

(A Proven Broken Model)

Extraction

**Production** 

Distribution

Consumption

Waste









# The Linear Economy

(A Proven Broken Model)

Extraction

**Production** 

Distribution

Consumption

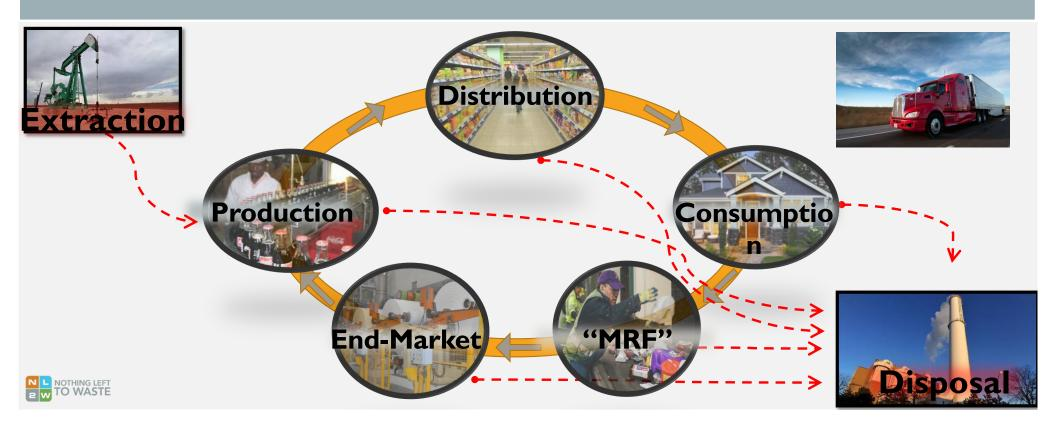
Waste





# The Circular Economy

(Is it enough?)



## REDUCTION: REUSE/REPAIR/SHARE







# THE GREENWASHING OF SINGLE USE PLASTICS IN PA

#### **Current Proposed/Existing Investment in Plastics to Energy Facilities:**

- Pyrolysis Plant in Berks County turning plastic waste into jet fuel.
- Proposed Plastics Sorting Facility Erie, PA, sorting mixed plastics with a plan to send non-recyclable plastics as a substitute for coke for in iron furnaces.
- Spec Fuel Philadelphia, MRF residual from Philadelphia's curbside recycling is processed and marketed as fuel to cement kilns.

#### **Collection and Sorting Pilot - ACC MRF of the Future**

- Feasibility of collecting flexible packaging with single stream recycling
- Lack of end market for the material collected

#### "Advanced Recycling Bill" HB1808

- Defines chemical recycling, pyrolysis and gasification as "advanced recycling"
- Changes regulatory burden of those processes from waste to manufacturing





#### Recycling Is Dead. Now What?

April 5, 2019, Feature, by Richard J. Dolesh



Who Killed Recycling?

The harm to recycling has been inflicted by recycling's

Uses. For a varie

The harm to recycling has been inflicted by recycling's

Your Recycling Gets Recycled, Right? Maybe, or Maybe Not

Plastics and papers from dozens of American cities and towns are being dumped in landfills after China stopped recycling

Why America's recycling industry is in the dumps

fy

# Who's Accountable for Recycling's Current

State?



- ✓ Consolidation to multinationals Drive to maximize profits through efficiencies
  - ✓ **Haulers**: Single stream, carts, high-compacting collection trucks.
  - ✓ MRFs: Reliance on export and threshold for high contamination rates. Mega MRFs.
- ✓ **Cities**: Drive for high diversion rates with measurement at "curb".
- ✓ Brands: Proliferation of plastic packaging with lack of producer responsibility.





#### RECYCLING (MOSTLY) STILL WORKS, BUT NEEDS IMPROVEMENT

- Paper (60% of the recycling stream):
  - · Billions of investments in domestic paper processing
  - · Paper markets have recovered.

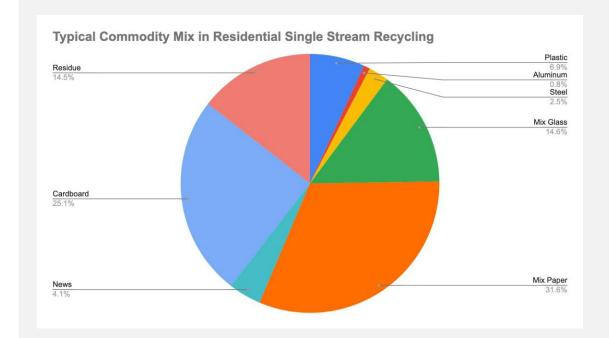
#### Plastics:

- No more market for mixed plastic is forcing people to recognize that only 1,2 and 5 plastics are potentially recyclable.
- While the value is at an all time high, most end uses are not considered circular (very little bottle to bottle)

#### Glass:

- Huge demand for recycled glass feed stock by glass manufacturers. Glass can be infinitely recycled.
- Many MRFs in PA use glass as alternative daily landfill cover, or other low value uses.
- 40% of the worlds raw material needs are met through recycled feed stock.

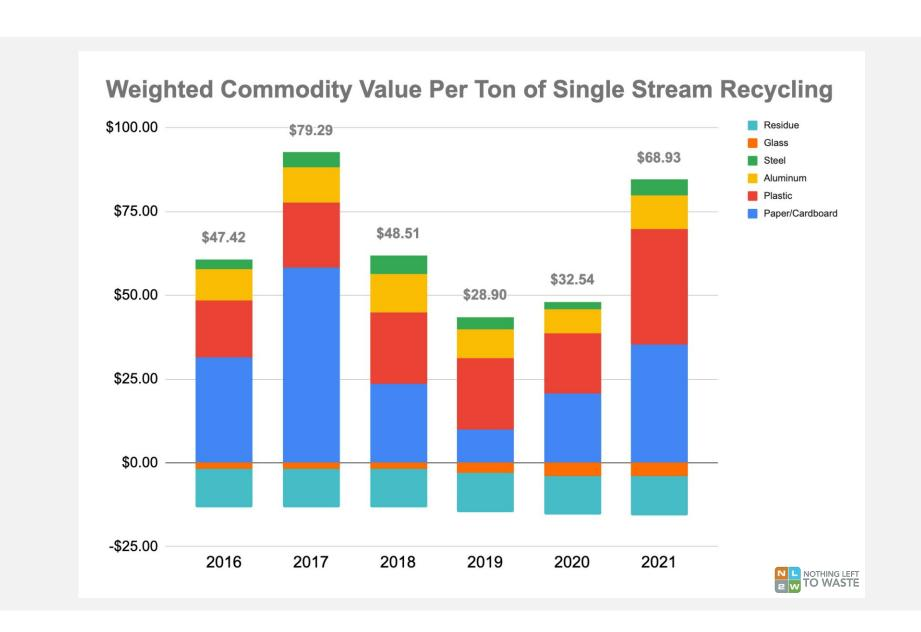




# Weighted Basket Value/Ton of Single Stream

	Single Stream Composition	2021 Index Value/Ton	2021 Basket Value/Ton	
PET (#I)	3.35%	\$271.94	\$9.11	
HDPE NAT (#2)	1.05%	\$1,708.09	\$17.93	
HDPE COL (#2)	1.06%	\$685.15	\$7.26	
Mix Plastics (#3-#7)	1.28%	-\$50.00	-\$0.64	
PP (#5)	0.12%	\$622.27	\$0.75	
Aluminum	0.78%	\$1,279.39	\$9.98	
Steel	2.53%	\$187.50	\$4.74	
Mix Glass	14.60%	-\$27.50	-\$4.02	
Mix Paper	31.60%	\$34.85	\$11.01	
News	4.09%	\$50.44	\$2.06	
Cardboard	25.07%	\$88.97	\$22.30	
Residue	14.47%	-\$80.00	-\$11.58	
Basket Value/Ton			\$68.93	





#### Rev Share Key Components:

- Need to separate out collection and processing.
- Composition analysis (Control)
- Specific Grades (Accountability)
- Published Indices (Transparency)
- Reasonable expectations (Budgeting)

Revenue Share Model Comparisons										
Revenue Share %	0	%	50%		100%					
Processing Cost/Ton	\$80.00		\$100.00		\$120.00					
	Low (2019)	High (2021)	Low (2019)	High (2021)	Low (2019)	High (2021)				
Market Value/Ton	\$28.90	\$68.93	\$28.90	\$68.93	\$28.90	\$68.93				
Rev Share/Ton	\$0.00	\$0.00	\$14.45	\$34.46	\$28.90	\$68.93				
Net Cost/Ton to City	exn nn	\$80.00	\$85.55	\$65.54	\$91.10	\$51.07				
Value to Vendor	\$108.90	\$148.93	\$114.45	\$134.46	\$120.00	\$120.00				



# Composting



- 1/3 of what's left in garbage
- Particularly important to keep compost out of landfills where it generates methane.
- Food waste prevention and back yard composting has the greatest environmental impacts
- With organics could move to every other week garbage
- Need more processing capacity
  - Community Composting
  - Combined with Yard Waste

## **ACCOUNTABILITY**

# Best Practices in RFPs/Contracting

#### County:

- Work to Find Mission Aligned Businesses
- Long Term Contract (10 years+)
- Start the procurement process early.
- Provide Site/Location
- Policy to support diversion and reduce contamination

#### Municipalities:

- Decouple service (separate collection and processing)
- Value "other" benefits
- Transparency and reporting
- Fines/Penalties
- Facility evaluation (residual rate, grades sorted, env. Impact)





## Zero Waste Policy Goals



#### • Goals:

- · Promote reuse over recycling.
- · Phase out avoidable, single use plastics
- Replace 3,6,7 plastics with less toxic, more recyclable alternatives
- Include the full cost of disposal in price paid by consumers (instead of putting responsibility on community).

#### • Mechanisms:

- Extended Producer Responsibility
- Packaging Ordinance
- Market Development Funds
- Defining "Recyclable"
- Carbon Tax or Fees



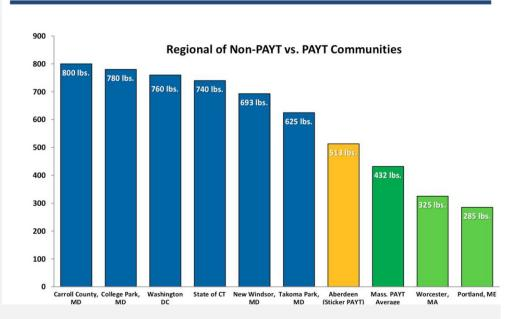


# Pay as you Throw



- Measure per capita waste as the benchmark, not recycling rate
- Waste Zero see's an average of 44% waste diversion with 17-20% less overall generation.
- Can be cart based (size) or per bag fee.
- Requires moving from taxes more transparent.
- More equitable.

#### **Residential Per Capita Benchmark**



SOURCE: WASTE ZERO 2019, MONTGOMERY COUNTY PRESENTATION

#### **BEWARE OF FALSE SOLUTIONS**

- Incineration
- "Recovery" or "Waste Conversion"
- "Marketing" Driven Solutions ("green washing")
- Chemical Recycling
- Increased costs with no systematic change
- Unjust solutions





# ALLOCATE RESOURCES ACCORDING TO THE HIERARCHY

# ZERO WASTE: A JOURNEY, NOT A DESTINATION

#### **Limiting Factors:**

- Lack of Services in Marketplace
- Lack of Infrastructure
- Budget
- Policy Reach



http://www.energyjustice.net/zerowaste#:~:text=Zero%20Was te%20is%20defined%20as,idea%2C%20but%20a%20set%20of

# ZERO WASTE: A JOURNEY, NOT A DESTINATION

#### **Opportunities:**

- Work to support new infrastructure development.
- Level the playing field so zero waste can compete:
  - Don't make long term investments that require perpetuation of waste.
  - End put or pay contracts.
  - Support county wide diversion through contracts, drop offs and transfer stations.
- Attract mission aligned vendors.
- County wide education campaign.



http://www.energyjustice.net/zerowaste#:~:text=Zero%20Waste%20is%20defined%20as,idea%2C%20but%20a%20set%20of



Alex Danovitch (484) 326-2886 alexd@nl2w.com www.nl2w.com

Link to GAIA Zero Waste Master Plan: www.zerowasteworld.org/zwmp/

# What is the best disposal option for the "Leftovers" on the way to Zero Waste?

By

Dr. Jeffrey Morris

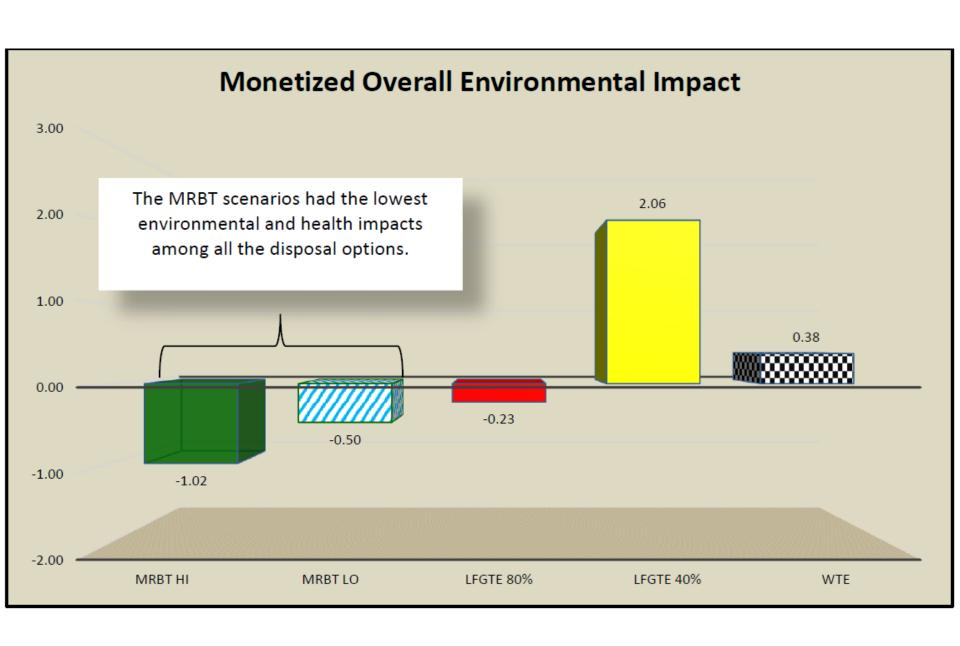
Dr. Enzo Favoino

Eric Lombardi

Kate Bailey



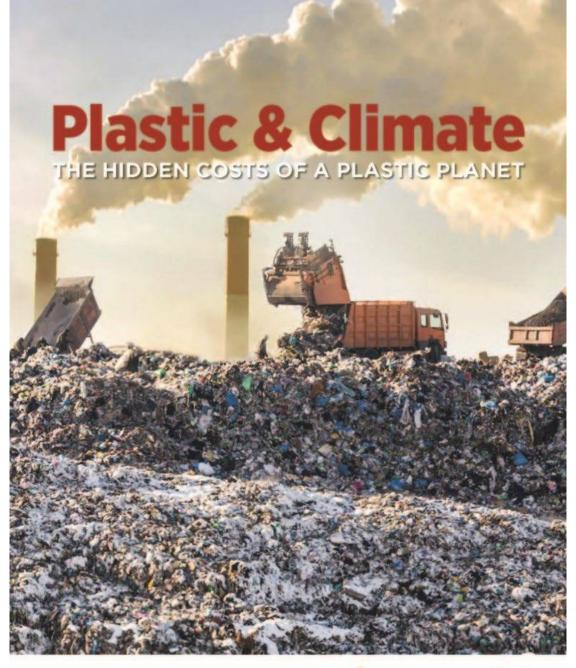
www.ecocycle.org/specialreports/leftovers



## The back end is still a landfill...

- Direct landfilling (bad, but better than incineration)
  - leachate (toxics)
  - air emissions (toxics, methane, odors)
- Incineration → toxic ash to landfill (most polluting and expensive option)
  - leachate (even more toxics)
  - air emissions from ash blowing off site (toxics)
- 3. Anaerobic digestion → landfill
   (best option; avoids gassy, stinky landfills)
  - odor, leachate and air emissions highly minimized

















## **Better to Landfill than Burn Plastics**

FIGURE 16

#### Net Greenhouse Gas Emissions from Source Reduction and MSW Management Options



■ Polyethylene terephthalate (PET) ■ Low-density polyethylene (LDPE) ■ High-density polyethylene (HDPE)

Unit: Mt CO<sub>2</sub>e/ton

Source: U.S. EPA (2006), Solid Waste Management and Greenhouse Gases: A Life-Cycle Assessment of Emissions and Sinks Report. Third edition.

# **Compostable Plastics**

- Polylactic Acid (PLA)
  - Made from biotech corn
  - Glyphosate (Roundup) spraying
    - Cancer; kills / mutates amphibians
  - Estrogen-like chemical leaching
- Consumers confused where to put it
  - Recycling:
    - Contaminates recycling
  - Composting:
    - Often not available, consumers don't know if going to industrial facility that can handle it
  - Trash:
    - Worse than plastics in landfill; both bad if burned



# **MotherJones**

## Messing with your hormones...

#### POLYSTYRENE (PS) #6





Characteristics: Known by the brand name Styrofoam; contains styrene, which may mimic estrogen

**Uses:** Takeout containers, egg cartons, meat and fish trays

Positive: 50 percent

#### POLYCARBONATE (PC) #7

Characteristics: Hard, clear, durable; contains BPA

Uses: Dishes, drinking glasses,

reusable water bottles, food packaging,

blenders, syringes

Positive: 100 percent



#### POLYLACTIC ACID (PLA) #7



Characteristics: Made from corn; marketed as

biodegradable and compostable

**Uses:** Takeout containers, fruit and vegetable packaging, yogurt cups, disposable utensils

Positive: 91 percent

Source: www.motherjones.com/environment/2014/03/guide-estrogen-common-plastics-bpa/; more at www.ejnet.org/plastics

# Join the Zero Waste Delco Community





Zero Waste - Delco @ZeroWasteDelco

(Public Group)



@ZeroWasteDelco



@ZeroWasteDelco

ZeroWasteDelco.or

Add Your Voice – Share Your Zero Waste Experience – Move Delco Forward